
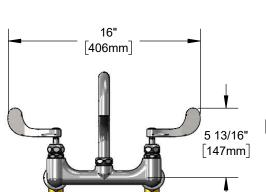


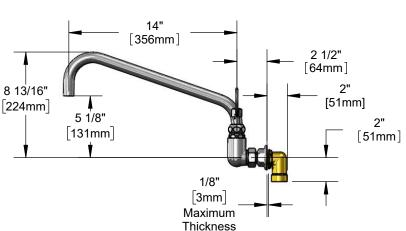
Big Flo Mixing Faucet

Architect/Engineering Specifications:

8" wall mount large flow mixing faucet with polished chrome plated brass body, 14" swing nozzle with plain end outlet, compression spindles, 4" wrist action handles, 3/4" NPT female inlets and 3/4" NPT female short inlet elbows. Certified to ASME A112.18.1/CSA B125.1, NSF 61-Section 9 and NSF 372. Meets ADA ANSI/ICC A117.1 requirements.









Features & Benefits:

- 8" wall mount Big-Flo mixing faucet with polished chrome plated brass body
- 14" Big-Flo swing nozzle
- Lock washer provided for rigid appplication
- Plain end outlet
- Big-Flo compression spindles
- 4" wrist action handles w/ color coded indexes
- 3/4" NPT female eccentric inlets w/ ϕ 2" flanges
- Adjustable centers from 7 3/4" to 8 1/4"
- 3/4" NPT female short elbows
- Material: Polished chrome plated brass body & tubular spout and chrome plated metal handles

Product Compliance:

- ASME A112.18.1 / CSA B125.1
- NSF 61 Section 9
- NSF 372 (Low Lead Content)
- ANSI A117.1 (ADA)

Warranty: One Year (Limited)





Performance Data:

Pressure: 20 - 125 psi Temperature: 40 °F - 140 °F

Flow Rate: 44.27 GPM @ 60 psi

Optional Handles

- □ 4" Wrist Action (Standard)
- □ Lever
- □ 4-Arm







T&S BRASS AND BRONZE WORKS, INC.

